

## Plasma Storage Freezers

## B Medical Systems | F Range

Plasma Storage Freezers are devices intended for the safe storage of frozen blood plasma or blood components at temperatures below -27°C.

Compliant to DIN 13277 | AABB Standards |
Medical Device according to MDR (EU) 2017/745, Class IIa
or 21CFR Part 864.9700, Class II











SAVING LIVES
THROUGH RELIABLE
AND INNOVATIVE
TECHNOLOGY

**Blood Management Solutions** 



## Safety Standards **B Medical Systems**

The Safety Standards developed by B Medical Systems define certain significant technical features of a product. These ensure the safe storage of the preparations as well as setting the highest standards of safety for the user.

PRECISION LINE	PREMIUM LINE	
		B Medical Systems Electronics
		B Medical Systems digital display
		B Medical Systems 7" full touchscreen display
		Safety door lock (with 2 keys) and key-operated power switch ON/OFF (with 2 keys)
		Power indicator light and digital temperature indicator (display: 0.1 digits)
		Controlled fan cooling system for constant temperature and even temperature distribution across the entire refrigerating chamber
		Automatic switch-off of the evaporator fans when the door opens
		Self-contained alarm system with integrated battery takes over the alarm function and temperature value measurements in case of system failure for at least 48 hours
		Acoustic and visual alarm signal in case of temperature alarm and system failure
		The alarm history function on the electronic stores all the relevant values during a temperature alarm, such as: min., max., average temperature and alarm duration
		Remote transmission alarm signal (via potential-free contact) in case of temperature alarm (change-over contact)
		Door opening alarm (visual / acoustic)
		Designed and tested for climatic class SN (ambient temperature range +10°C to +32°C)
		Designed and tested for climatic class SN / T (ambient temperature range +10°C to +43°C)
		Interior made from stainless steel
		Additional remote transmission alarm signal (via potential-free contact) in case of system failure (change-over contact)
		Smooth castors for optimum flexibility of movement
	$\circ$	External water cooling
	0	Ambient temperature sensor
		Ethernet interface for the visualization of all operating and control functions (hardware and software settings) via °B Connected monitoring software on a peripheral device (computer)
0		°B Connected - Universal software for the monitoring of refrigeration devices, including the acquisition, recording and visualization of temperature data
0		DCU (Data Communication Unit) - Hardware module monitoring all operating conditions and passing them through to a central database – via local network (in combination with °B Connected)
	0	Remote temperature monitoring device (RTMD), offering real-time worldwide remote monitoring, data access over WEB and GPS position

MODEL F131-291-381 | PRECISION LINE

## Plasma Storage Freezers

## B Medical Systems | F Range

7 models • Volume 121 > 949 L • Set temperature -41°C / -32°C • Climate class SN | SN/T • Compliant to DIN 13277 | MDR (EU) 2017/745, Class IIa | AABB Standards

In conformity with national and international guidelines, regulations for Medical Devices offering reliability, efficiency and safety at an optimal price.

# To the state of

#### Integrated multifunction monitoring electronics

Integrated B Medical Systems multifunction electronics; with easy access in the door level; offers alarms, central alarm system, set point security, battery backup, full display and many other control features; compatible with "B Connected solution for data monitoring and recording.



#### • Rotomoulded or steel models

- Model F131: One piece material cabinet with a lifetime warranty for zero corrosion, highest quality polypropylene for better insulation and no sharp edges to provide easier maintenance and cleaning
- Models F291-381: Steel cabinets feature lower overall energy consumption, superior temperature distribution and a highly stable air circulation within the cabinet, remarkable sealing between gaskets, long autonomy and holdover times, and an exceptional life-span for the compressor
  - Smart ergonomy Easier and safer handling because of heavier components placed at the bottom



#### High storage capacity

High storage per square meter in terms of net volume, with a very versatile inner volume utility due to multiple user friendly rails allowing modularity.



#### Exclusive integrated electronics handle bar


technology.

All functionalities are easily accessible:



Plasma Storage Freezers are devices intended for

the safe storage of frozen blood plasma or blood components at temperatures below -27°C developed as a result of 40 years of expertise in refrigeration





#### • High quality materials

High quality coating, certified medical devices quality and antibacterial, high quality steel for better longevity and easy hygiene control.



#### Versatile modularity

Excellent storage capacity and modularity - Large choice of shelves and drawers offering modularity for every need.

#### • Special features for easy deicing and defrosting

- Evaporator offering better performance than market average, resulting in lesser ice formation with automatic defrost
- Insulated inner doors for significantly lower loss of cooling when open





## **Technical Data**General features















		F13	1		F29	1		F38	31		F40	1		F50	1		F70	1		F90	)1	
Gro	oss / Net volume (I)	121/	106		296 / 2	281		338 / 3	318		478/3	387		634/5	514		791/6	541		949 /	768	
Sto	rage capacity (plasma bags)	84 (350ml)			251 (3	50ml)		284 (3	50ml)		345 (35	oml)		460 (35	i0ml)		575 (35	50ml)		690 (3	50ml)	
Set	temperature (preset)	-32°C												-4	1°C							
Set temperature (setting range) can be adjusted in steps of 0.1°C			-												-41°C	to -32°C						
Pre	set cold / warm alarm limit				-3	37°C / -2	7°C									-46°C	/ -32°C					
Hol	d over time	1.6 h (	-32°C to -2	3°C)	1.8 h (	-32°C to -2	3°C)	1.7 h (	-32°C to -23	3°C)	4.9 h (-	41°C to -10	D°C)	5.5 h (-	41°C to -10	)°C)	6.0 h (-	-41°C to -10	)°C)	5.7 h (	-41°C to -10	D°C)
Clir	nate class (ambient temperature range)				SN	(+10°C to	+32°C)									SN / T (+1	10°C to +43	°C)				
Dej	rosting technique					Manua	ıl									Automa	tic (hot ga	ıs)				
Ref	rigerant type											R290										
External dimensions H x W x D (mm)		830 x 595 x 695 1750 x 603 x 650			1950 x 603 x 650 1988 x 699 x 1039			039	1988 x 845 x 1039		1988 x 992 x 1039		1988 x 1139 x 1039									
Inn	er dimensions H x W x D (mm)	630 x 475 x 470 1525 x 475 x 421			1735 x 475 x 421 1173 x 447 x 738			38	1173 x 593 x 738			1173 x 740 x 738		1173 x 887 x 738								
Net	weight with standard equipment (kg)	60	60	61	97	97	94	106	106	103	276			301			319			346		
	Supply voltage (V)	220 -240	220 -240	115- 127	220 -240	220 -240	115- 127	220 -240	220 -240	115- 127	230	220	115 -127	230	220	115 -127	230	220	115 -127	230	220	115 -127
	Frequency (Hz)	50	60	60	50	60	60	50	60	60	50	60	60	50	60	60	50	60	60	50	60	60
	Power (W)	300	300	360	300	300	360	300	300	360	1300	1300	1300	1300	1300	1300	1300	1300	1300	1300	1300	1300
nerg	Energy consumption (kWh/24h)	2.8	2.9	3.1	2.2	1.9	1.8	1.9	1.8	1.9	5.4	5.0	4.9	6.6	5.4	5.2	7.4	5.7	5.3	6.8	6.1	7.6
	Heat emission (Kcal/h)	100	100	111	162	162	150	153	153	153	193	178	176	236	192	186	265	205	190	244	219	272
	Compressor running time (%)	51	51	50	54	54	41	50	50	40	50	40	40	42	40	43	50	39	43	50	43	52
	Noise level (dB(A)) (at 1m height & 1m distance)	45	47	47	36	37	37	37	38	38	47	49	50	44	46	47	45	47	48	45	47	48



## Technical Data









|--|

Regulation sensor	NTC, at 0°C ± 0.3°C	PT1000, at 0°C ± 0.1°C
Display sensor in reference body / 100 ml DOW corning 200-5CST (Silicon Oil)	NTC, at 0°C ± 0.3°C	PT1000, at 0°C ± 0.1°C
Accu data / function time of the control panel when system failure	12 V - 2.3 AH / 48h	12 V - 10.0 AH / 48h
Relative humidity at +32°C	≤ 75	5%

Door insulation	n (polyurethane)	82 mm PU	65 mm PU	65-82 mm PU
Cabinet insulation (polyurethane)		60-65 mm PU	57-82 mm PU	77-82 mm PU
	Inner body / door	Polypropylene (copolymer UV)	Polystyrene (PS)	Stainless steel (1.4301)
	Outer body / door	Polypropylene (copolymer UV)	Painted steel	DX51D + Z100 coated
Material	Separate interior doors	-		Anodized aluminium
	Drawer	Polycarbonate, tr	ansparent	Stainless steel
	Shelf	-		Wire DIN177, PA11 coated

European Medical Device Regulation	MDR (EU) 2017/745, Class IIa (models: 220-240 V - 50/60 Hz & 230 V - 50 Hz)  2014 / 30 / EU (models: 220-240 V - 50/60 Hz & 230 V - 50 Hz)  2014 / 35 / EU (models: 220-240 V - 50/60 Hz & 230 V - 50 Hz)  21CFR Part 864.9700, Class II (models: 115-127 V - 60 Hz & 220 V - 60 Hz)  Yes (models: 115-127 V - 60 Hz & 220 V - 60 Hz)			
EMC directive	2014 / 30 / EU (models: 22)	0-240 V - 50/60 Hz & 230 V - 50 Hz)		
Low voltage directive	2014 / 35 / EU (models: 22)			
FDA regulation   Medical Device	21CFR Part 864.9700, Class II (models: 115-127 V - 60 Hz & 220 V - 60 Hz)			
cCSAus certificate	Yes (models: 115-127 V - 60 Hz & 220 V - 60 Hz)			
Energy Star certificate	Yes (models: 115-127 V - 60 Hz)			
Clean room classification   ISO 14644-1	Class 6	Class 4		







7" FULL





SEPARATE

INTERIOR

with 4 separate interior doors

DOORS Also available



TEMPERATURE CHART RECORDER

(sample image)

### Equipment General

		F131	F291	F381	F401	F501	F701	F901	
B Medical	Digital display	•	•	•	-	-	-	-	
Systems Electronics	7" full touchscreen display	-	-	-	•	•	•	•	
Ergonomic ha open/close - heavy	ndle duty door lock mechanism	-	-	-	•	•	•	•	
Separate inter in order to minimiz	rior doors ze the loss of cold air	-	-	-	● 2   ○ 4	●2 ○4	<b>2</b>   <b>4</b>	<b>2</b>   <b>4</b>	
Ethernet inter	face	-	-	-	•	•	•	•	
°B Connected	- Monitoring Software	0	$\circ$	$\circ$	$\circ$	$\circ$	$\circ$	0	
DCU - Data Co (in combination wi	ommunication Unit ith °B Connected)	0	$\circ$	$\circ$	-	-	-	-	
	chart recorder ne form of a circular chart recorder)	$\circ$	0	0	0	$\bigcirc$	0	0	
Ambient temp	perature sensor	-	-	-	$\bigcirc$	$\bigcirc$	$\bigcirc$	0	
Potential-free in case of system fo	alarm contact ailure	•	•	•	•	•	•	•	
Integrated poi	rt for external sensor <sup>mer)</sup>	•	•	•	•	•	•	•	
External wate	r cooling	-	-	-	0	0	0	0	
Rollers		<b>2</b>	<b>2</b>	<b>2</b>	-	-	-	-	
Smooth casto	rs with stabilizers	-	-	-	• 4	• 4	• 4	• 4	
Door hinge Rig	ght   Left	•   0	•   0	•   0	•   0	•   0	•   0	• 10	







DRAWER 2 versions:

Front Cover

bottom

· with or without





Available



ST-SHELF (STAINLESS STEEL)

## Equipment Internal storage


Standard		F131	F291	F381	F401	F501	F701	F901	
Drawer with Fro	ont Cover	<b>2</b>	<b>6</b>	<b>7</b>	-	-	-	-	
Drawer without	t Front Cover	-	<b>1</b>	<b>1</b>					
Bottom Draw	ver	<b>1</b>	<b>1</b>	<b>1</b>	-	-	-	-	
Wire Shelf		-	-	-	<b>5</b>	<b>5</b>	<b>5</b>	<b>6</b> 5	
Optional									
ST-Drawer with	h Front Cover	-	-	-	5 (max. per unit)				
ST-Drawer with	hout Front Cover	-	-	-	13 (max. per unit)				
ST-Shelf		-	-	-	13 (max. per unit)				
Accessories									
Dividers Set (F to facilitate the ho	H 100 mm) andling and storage management	• 2	<b>6</b>	• 7	-	-	-	-	
S-Rack (H 100 x	( W 113 x D 638 mm)	-	-	-	15 (max. per unit)	20 (max. per unit)	25 (max. per unit)	30 (max. per unit)	
CT D /	with Wire Shelf	-	-	-	2 (max. per tray)	3 (max. per tray)	3 (max. per tray)	4 (max. per tray)	
ST-Rack (H 95 x W 134 with ST-Drawer x D 648 mm) with ST-Shelf		-	-	-	2 (max. per tray)	2 (max. per tray)	3 (max. per tray)	4 (max. per tray)	
		-	-	-	2 (max. per tray)	3 (max. per tray)	4 (max. per tray)	4 (max. per tray)	
ST-Cover for W	ire Shelf	-	-	-	13 (max. per unit)				





SET

S-RACK





ST-COVER (STAINLESS STEEL) Available for Wire Shelf

## Full functionalities at a glance

## B Medical Systems | Electronics

**PRECISION LINE** | Multifunctional electronics with digital display and easy access, in the door handle; compatible with °B Connected monitoring solution.



#### • Key power switch • O = OFF / I = ON

- To switch the unit on, turn the key switch to position "I". The green power LED lights up
- After the self-check, the temperature inside the device is displayed



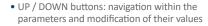
#### Digital display

During normal operation the display shows:

- Left-hand side: current time and internal temperature displayed in °C (Celsius) or °F (Fahrenheit) in increments of 0.1°
  - Right-hand side: the maximum and minimum inside temperature



#### Function buttons





 ENTER button: use the ENTER-key to confirm the actual selection. This applies the parameter value. The change of a parameter only becomes effective when confirmed



 MUTE / BACK button: in case of an alarm, the acoustic alarm can be muted for a specified time. In Parameter-mode the same key acts as "BACK-button" to go one step back





When an alarm occurs, the red alarm LED lights up and an acoustic signal sounds. The corresponding alarm message appears on the display with the inside measured temperature. If several alarms occur simultaneously, the messages will be shown alternately.



A USB port is available for data export only. Measured values of the display sensor are stored for at least 30 days (ring buffer) together with a time stamp.



#### The B Medical Systems Electronics

offers a wide range of adjustment and diagnostic functionalities as well as additional protection / warning operations (via external alarm operations, histories and individual display signals).

**PREMIUM LINE** | Multifunction electronics with 7" full touchscreen display, integrated at optimal level in the door handle with pre-installed connection allowing exclusive °B Connected monitoring functionalities.



## OFF / ON

- To switch on press the ON/OFF button for 1 second. The green LED will light up
  - Switch off protected by password.
    The door will automatically unlock
     before powering down



#### O Touchscreen 7" full display

During normal operation the display shows:

- At the top: current voltage, current time, defrosting, gasket heater and login status (user level)
- Left-hand side: temperature of the regulation sensor (displaying this temperature can be disabled through the settings) and internal temperature displayed in °C (Celsius) or °F (Fahrenheit) in increments of 0.1°
- Right-hand side: touch buttons to access door unlock, clean, menu, alarm mute and message functions



• USB port & SD card slot

#### Acoustic and visual alarm signal

When an alarm occurs, the red alarm LED lights up and an acoustic signal sounds. The corresponding alarm message appears on the display together with the inside measured temperature. If several alarms occur simultaneously, the messages will be shown alternately.



#### Keycard reader

Login / Unlock using an NFC card

#### Touch buttons

- DOOR UNLOCK button: unlocks the door of the device
- CLEAN button: the cleaning button allows the user to disable
  the touch capability of the screen for a short period of time in
  order to clean the screen. This button is replaced by the logout
  button when user is logged in
- MENU button: allows access to the menu screen
- ALARM MUTE button: deactivates the acoustic alarm for a predefined period of time
- ACTIVE ALARMS AND WARNINGS button: during a warning or alarm situation, the color of this button and the corresponding level will change. Information on an active alarm and warning is accessible by pressing the message button











## Optimum control and protection

## B Medical Systems | °B Connected & DCU



#### **°B CONNECTED | MONITORING SOFTWARE**

Universal software for the monitoring of refrigeration devices, including the acquisition, recording and visualization of temperature data.



- Unique monitoring software for the full range of Blood Management Solutions and Medical Refrigeration products
- Web-based interfaces for computers and mobile devices
- Modern design for simple and intuitive use
- Graphic display of temperature curves
- Integrated event and activity history of appliances' components
- Data recording on centralized database for long-term archiving
- Easy setting of specific alarm, via email or SMS alerts
- Generation of reports compiling crucial data and activities
- Temperature and detailed device data export for third-party software
- Important cost advantage compared to a traditional circular chart recorder and its spare parts
- REST API to access raw data directly from the database in read-only mode

#### **KEY BENEFITS:**

- Unique interface for the monitoring of the full range of refrigeration devices
- Centralized database providing data access to entire customer network










- Optimized design for mobile and touch compatible devices
- Support of multiple languages
- Real-time data: Current temperatures, set point, upper and lower limit, door state, compressor runtime
- Log data: Events, alarms within date/time, event type, description of the event. Event and alarm confirmation function
- Parameter settings of each device: Factory settings, real-time clock, language, firmware version, RS485 address, IP address

- > Complete & legally safe documentation of temperature data
- > Comprehensive applications and diagnostic functionalities







#### DCU | DATA COMMUNICATION UNIT (PRECISION LINE)

## Hardware module monitoring all operating conditions and passing them through to a central database – via local network.



- Interface connection of B Medical Systems appliances to an existing network
- Graphical user interface displaying temperature and configurating devices and alarms easily
- Direct connection to Ethernet and serial bus RS485
- Digital in/out (programmable and customer-specific use)
- Recording and storing appliance-relevant data
- Integrated USB port allowing to export archived data
- The DCU combined with the °B Connected software replaces the paper temperature recorder
- All data are recorded and saved in the internal storage of the DCU and backed up in °B Connected database if connected
- Several additional self-sufficient temperature sensors (up to 4 PT1000) may be connected
- Humidity sensor input (4-20 mA)

#### **KEY BENEFITS:**

- Central system collecting relevant temperature data of the appliances and their respective operating conditions
- A number of connection abilities allowing flexible upgrades for individual projects



Safe global blood management:

transportation, processing and storage

from collection to transfusion,



around the world

Reliable solutions for safe vaccination



State-of-the-art technology for the exacting needs of the medical world

Our Global Expertise







#### After Sales support and service

We strive to provide you with the highest standards of service; not only through our selected distributors and partners for all your maintenance and service but also our second line trouble shooting and after sales service. This factory-based group of engineers is there to help our partners and yourself to get the best solution for your cold storage needs.



From Azenta Life Sciences

#### SAVING LIVES THROUGH RELIABLE AND INNOVATIVE TECHNOLOGY

B Medical Systems (formerly Dometic Medical Systems) has more than 40 years' experience in the medical refrigeration sector.

The company, formerly known as Electrolux Medical Systems, was founded in 1979 when the World Health Organization approached Electrolux in Vianden, Luxembourg, to create a solution for the safe storage and transport of vaccines around the world. In 2001, Electrolux Medical Systems became part of the Dometic Group, and was renamed Dometic Medical Systems. In 2015 after MBO, the company was named B Medical Systems. In 2022 Azenta Life Sciences acquired B Medical Systems.

#### B Medical Systems S.à r.l.

17, op der Hei L - 9809 Hosingen, Luxembourg

Tel.: (+352) 92 07 31-1 Fax: (+352) 92 07 31-300 info@bmedicalsystems.com

















Since 2019 B Medical Systems has been committed to the UN Global Compact corporate responsibility initiative and its principles in the areas of human rights, labour, the environment and anti-corruption.

#### Luxembourg, in the heart of Europe

